





A Division of SCARECROW BIO-ACOUSTIC SYSTEMS LIMITED

BUDDY BUD 100 single zone & BUD 200 two zone DESK PAGING MICROPHONES INSTALLATION INFORMATION

Thank you for buying a **BUDDY** paging microphone, a simple yet robust product with a reputation for excellent voice clarity.

KEY POINTS:

- 1. suitable for passive or electronic access amplifiers
- 2. microphone incorporates a speech blast screen
- 3. soft touch press-to-talk button/s, with minimal noise transfer
- 4. all steel construction, with weighted base not easily knocked over, finished in scratch and chip resistant powder coat paint
- 5. anti-slip feet, will not slide on polished surfaces
- 6. **BUDDY** is fitted with a moving coil microphone capsule, perfect for most amplifier input sensitivities. For less sensitive amplifiers an electret version is available; order suffix /E;

TECHNICAL SPECIFICATION

MOVING COIL (STANDARD) MICROPHONE

SENSITIVITY:	Suitable for all amplifiers with at least 500uV (0.5mV) sensitivity.
IMPEDANCE:	600 ohms
CHARACTERISTICS:	Polar diagram approximates to cardioid, presence lift at 3KHz
FREQUENCY RESPONSE:	± 6dB : 100 Hz to 12KHz

The Old Dairy, Straight Half Mile, Maresfield, East Sussex, TN22 2HH, England Telephone: +44(0) 1825 766363 Fax: +44(0) 1825 766361 UK E-mail: sales@communication-technology.co.uk Website: www.communication-technology.co.uk

> REGISTERED IN ENGLAND NO. 01568506 VAT REGISTRATION NO. GB680 0269 46 REGISTERED OFFICE: 20 SPRINGFIELD ROAD, CRAWLEY, WEST SUSSEX, RH11 8AD







As supplied a **BUDDY** microphone requires only the fitting of a suitable interface connector to suit the host amplifier. The connecting lead has the following colour code:

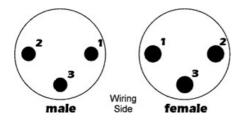
MICROPHONE SIGNAL	:	RED/BLACK; these are shorted together when the PRESS TO TALK button is not in use.
ACCESS (SINGLE ZONE)	:	YELLOW/WHITE; these are used to close the host amplifier access pair if so equipped.

BUD 200 : YELLOW and WHITE close to GROUND (cable screen) for access use on operating the relevant PRESS TO TALK zone key.

ACCESS (TWO ZONE) : YELLOW ZONE 1 WHITE ZONE 2 WHEN YELLOW / WHITE ARE NOT TO BE USED ENSURE THESE ARE SAFELY ISOLATED.

WIRING TO XLR CONNECTORS:

(ELECTRONIC ACCESS UNAVAILABLE ON MOST AMPLIFIER PRODUCTS USING 3 PIN XLR'S)



PIN 1:	GROUND / CABLE SCREEN
PIN 2:	BLACK
PIN 3:	RED

PIN NUMBERS MOULDED INTO XLR CONNECTORS

WIRING TO JACK SOCKETS:

(ELECTRONIC ACCESS UNAVAILABLE ON MOST AMPLIFIER PRODUCTS USING JACKS)

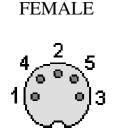
	Pin:	Description:
	Tip	RED
MALE STEREO 1/4" (6.3mm) or 3.5mm Jack	Ring	BLACK
	Sleeve	CABLE SCREEN

FOR MONO (TIP & SLEEVE) JACK PLUG :

TIP	: RED
SLEEVE	: BLACK +
	CABLE SCREEN

WIRING TO 5 PIN DIN CONNECTORS:

MALE

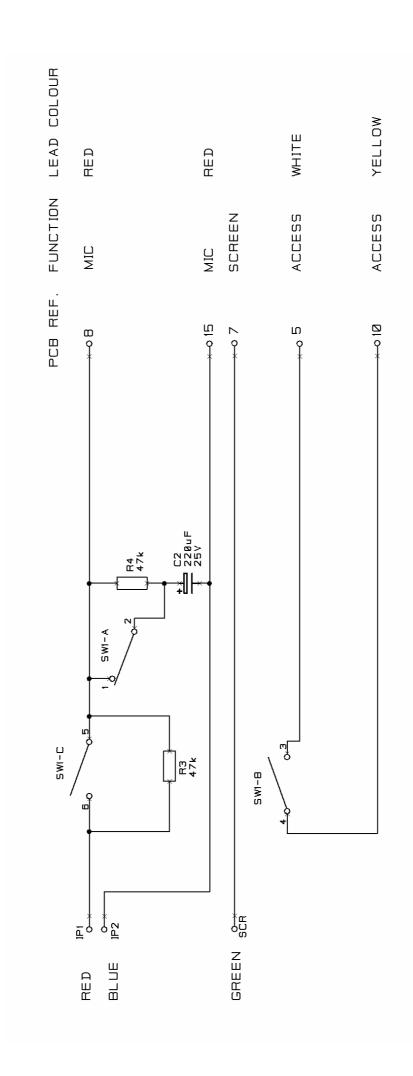




1	RED
2	CABLE SCREEN
3	BLACK
4	YELLOW
5	WHITE

CIRCUIT DIAGRAM AND CONNECTION INFORMATION

BUD 100



CIRCUIT DIAGRAM AND CONNECTION INFORMATION

BUD 200

